

Far Eastern New Century (TWSE: 1402)

Far Eastern New Century is the only fully integrated vertical solution provider in the world

Empowering Possibilities For:



At Far Eastern New Century, we are inspired to empower our customers & partners with unlimited possibilities.

When our customers and partners work with us, they know they can rely on us for innovation,

better performance & most importantly sustainability that reduces waste, toxins,

greenhouse gases, ocean plastic & water usage.

No ifs. No buts. No compromises. We as a company have to evolve. It's how we innovate & create sustainable solutions essential for a better life, a cleaner environment & economic progress.

遠東新世紀努力不懈地創造,為客戶及工作夥伴賦予無限的可能性。我們提供的創新理念深受客戶及工作夥伴的信賴,於此同時不斷尋求最佳的解決方案。為了保護下一代的環境我們絕不妥協!減少廢棄物,避免使用有害物質,降低溫室氣體、海洋塑料及水資源的耗用,我們將持續專注於永續發展,為生活打造更美好的環境、更永續的經濟。

Table of Contents

- Company Highlights
- Company Overview
- Strategic Summary
 - Production business strategy
 - Investment portfolio
 - Property development plan
 - Dividend policy
 - CAPEX
- Financials
- Recent Achievements & CSR
- Appendix



Company Highlights (I)

FENC is a world leading integrated polyester producer (incl. virgin & recycled PET), the only supplier providing integrated production and total solution services ranging from upstream feedstock to downstream daily necessities

(A constituent of the MSCI ESG Leaders Indexes, FTSE4Good Emerging Index & TWSE CG 100 Index)



PE/PET & PE/PP Bicomponent Staple Fiber

WORLDWIDE

TOP 1

Recycled Filament

WORLDWIDE TOP 1

Recycled Ocean Polyester

WORLDWIDE TOP 1

Recycled PET

WORLDWIDE TOP 2

Nonwoven PSF

WORLDWIDE TOP 3

PET Resin

WORLDWIDE TOP 3

Nylon 6,6 Filament

ASIA PACIFIC TOP 1

PET Sheet **ASIA**

TOP 1

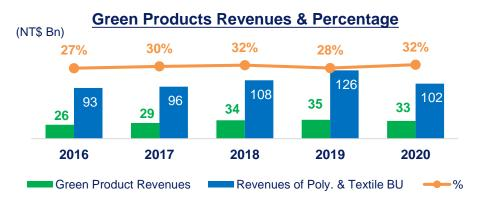


Company Highlights (II)

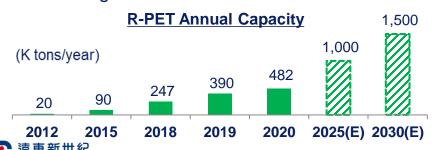
- Consistent dividends payout (refer to page 20)
- FENC is a leading polyester recycling company (refer to page 7-12)

FENC green business

Green product is ~30% of polyester & textile BU



 Recycled PET (R-PET) capacity expansion target: more than double the capacity in 5 years via organic growth or M&A globally to meet strong demand from the brands' green missions



New green trends from governments & brands

- Plastic waste import bans in Asia: e.g. China, Japan, South Korea, Malaysia, Thailand, India, Philippines, Vietnam (from 2025), etc.
- Plastic tax in EU
 - ① Effective from Jan 2021
 - ② Tax rate: €0.8/kg (≈US\$950/T)



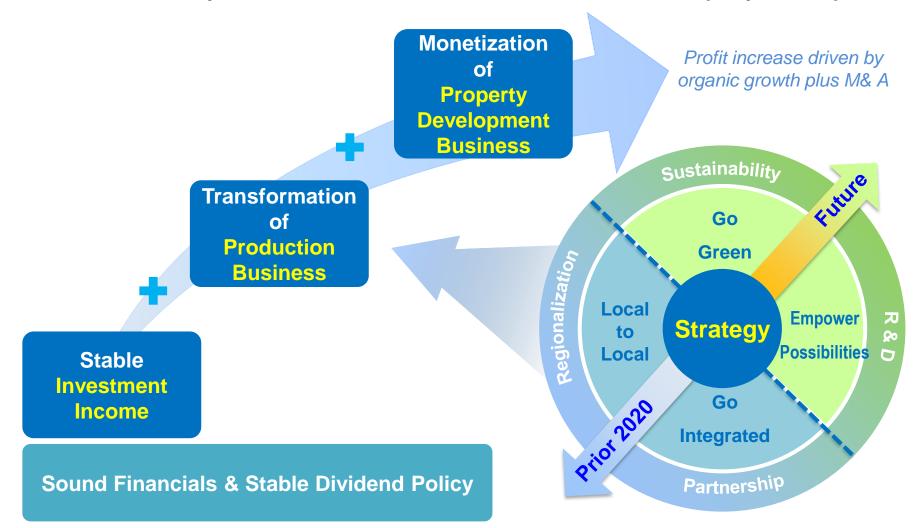
- ③ EU proposed a min. 25% of recycled plastic content in plastic bottles by 2025 & 30% by 2030
- Mandatory recycled-content bill in California, US
- ① Effective from Jan 2022
- ② Penalty rate: US\$0.2/lb (≈US\$440/T)



- 3 15% of post-consumer recycled plastic content before 2022
- Brands' green missions for transitioning to R-PET:
 e.g. Nike, Adidas, Coca-Cola, L'Oréal, P&G, Unilever,
 Hasbro, IKEA, etc.

FENC Strategic Summary

FENC has three key businesses – Production, Investments, and Property Development.



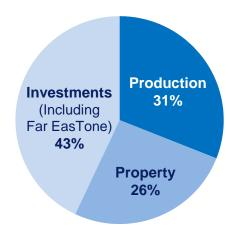


Company Overview

• Year of establishment: 1954

• **Employees**: 32,450

Asset allocation as of Mar 31, 2021 (Total assets: NT\$ 629 billion / Book value per share: NT\$ 38.6 /share)



• Revenue breakdown:

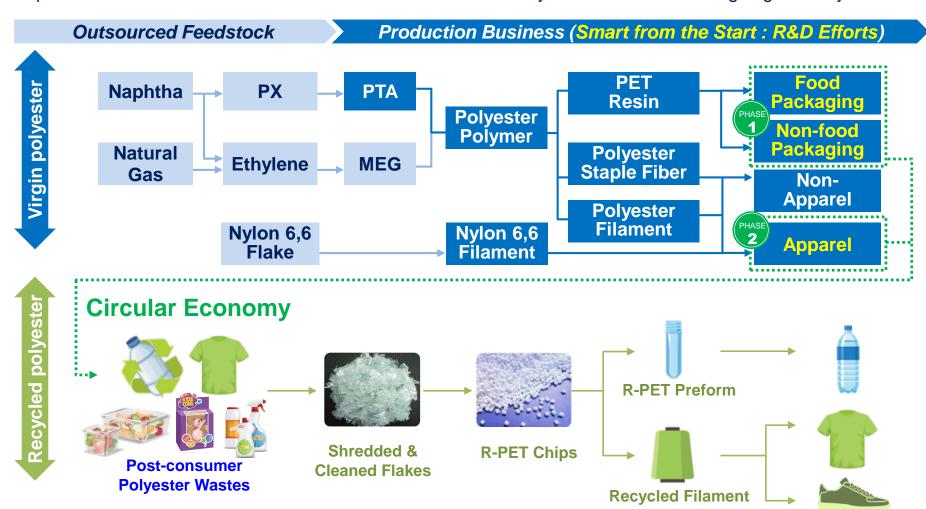
(\)	IT\$ bn)			250				
	216	218	229	3%	207			
	4%	3%	4%	36%	4%			
	46%	46%	40%	30 /6	41%			
						56		
	50%	51%	56%	61%	55%	3% 39%		
_				_	1	58%		
	2016	2017	2018	2019	2020	1Q21		
■ Production ■ Investment & Others(Incl. Telecom) ■ Property								
	* 古班	## 47						

Business Segments		Production Sites	Capacity (As of Dec 31 2020)		
	Petrochemical	Taiwan & China	PTA: 2.75 mm tons/yr		
Production	Polyester	Taiwan, China, Vietnam, United States, Japan, Malaysia	Polymer: 2.67 mm tons/yr PET: 2.20 mm tons/yr PSF: 445K tons/yr Polyester Filament: 93K tons/yr Others Nylon 6,6 filaments: 21K tons/yr PET Sheets: 124K tons/yr PET films: 21K tons/yr		
٩			Recycled-PET(R-PET): 482K tons/yi		
	Textile	Taiwan, China, Vietnam	Yarn: 303K spindles/yr Knitted Fabrics: 42K tons/yr Industrial Fabrics: 22K tons/yr Industrial Yarn: 144K tons/yr Apparels: 86 mm pieces/yr		
Property		Various locations in Northern Taiwan	Total size: 203k pings (672k sq meters)		
nvestments	Far EasTone (Consolidated)	Integrated service provider - mobile, fixed line, ISP, etc.	# of subs: 7.07mm (As of May 2021)		
Inves	Equity method & Others	Cement, retail, financial servicesetc. (refer to page 13)			

World Leading Integrated Polyester Producer

Single pellet solution:

To provide international brand customers total solution with ready to use resin combining virgin & recycled PET.





Go Green: The R-PET Circular Economy

Plastic #1 can be returned to original uses

• <u>7 types of plastic:</u> check the number on the back or bottom of a plastic product, and #1(PET) can be returned to its original uses.



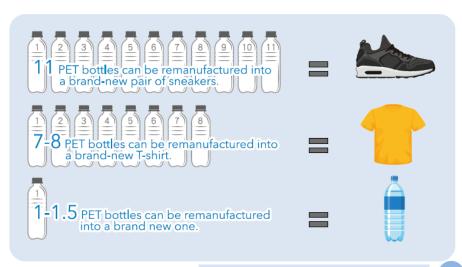
R-PET is more eco-friendly



Compared to conventional production of virgin PET bottles, producing R-PET bottles reduces GHG emissions by **63%**.

FENC is Asia's largest recycled PET producer

- <u>Leading in the R-PET business</u>: FENC has invested deeply for over 30 years.
- Waste Reduction: FENC has reduced waste by 8.1 billion PET bottles/year, enough bottles to circle the Earth 46.5 times.



Empowering Possibilities (I): From Reaction to Creation

FENC

produces

R-PET for

packaging

materials

Key milestones of FENC's R-PET products

Green products certifications received







Creating solutions for clients

 Adding product traceability: For a premium, on client's request, FENC can put a tracer in our R-PET products, with a bar code allowing a trace of the waste's origin.



Closed-loop business model

- Secure feedstock supply: New partnership & business model with Coca-Cola & 7-eleven in Japan.
 - ① Overall goal: eco-friendly and reduce the waste in Japan's domestic market
 - ② Mutual benefits: secure feedstock for FENC & Coca-Cola. and solve the trash problem for 7-Eleven





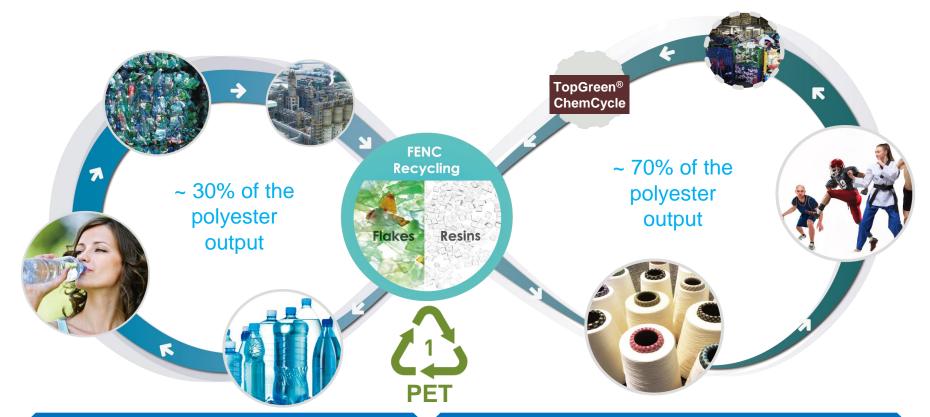
Empowering Possibilities (II): Close Customer Partnerships



Invest in the Future: Post Consumer Textile Recycling

<u>TopGreen® ChemCycle</u>: FENC's PET recycling technology breakthrough "chemical recycling"

- 1 To chemically convert used PET bottles/other polyester wastes (regardless of colors and printing inks) into recycled PTA (rPTA)
- 2 Using rPTA to produce "ChemCycle Resins", chemically recycled PET resins, with a quality equal to that of virgin PET resins.



Commercial Run

From Lab to Trial Run



Note: More details please refer to http://news.fenc.com/news_detail.aspx?lang=en&id=5228

The New Normal post COVID-19 Pandemic

• A new business opportunity for hygiene & safety materials to enhance FENC's product portfolio

Standing on the frontline to protect people's health & empowering a better and safer life.



Medical Mask



Face Shield



Coverall Suit



Blood Collection Tube

• FENC® protective life wear to meet new demands from travelers

- Meets medical apparel AAMI PB 70 Level 4 standard (US standard)
- Prevents blood and microbial contamination, abrasion resistant
- Repeatedly washable
- Breathable and excellent texture feel
- Can be styled just like regular fabrics into jackets, pants, etc.





Value of Major Investments - Listed Companies

				(NT\$ million)	
Stock code	Investees	Holdings	Book value	Market value	
			(2021.3.31)	(2021.6.22)	
1102 TT	Asia Cement	27%	26,377	45,875	
1710 TT OUCC	Oriental Union Chemical	31%	5,419	5,728	
2606 TT	U Ming Marine	0%	-	-	
2845 TT 🛮 💲	Far Eastern International Ban	16%	7,440	5,925	
2903 TT 🧇	Far Eastern Department Store	35%	11,982	11,553	
4904 TT	Far EasTone	38%	27,665	81,170	
Total			78,883	150,252	

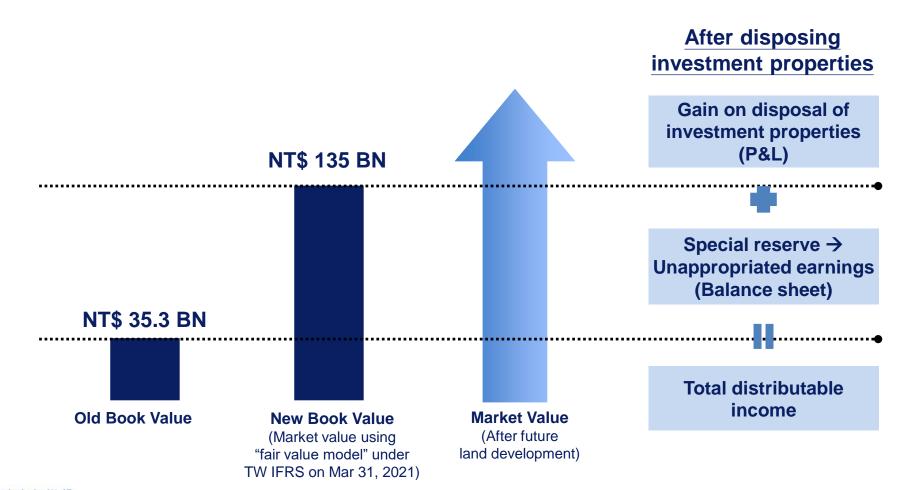
Note 1: 5,353 million shares of FENC common stock were issued and outstanding as of 31 Mar 2021.

Note 2: The AGM of Everest Textile has approved a financial improvement plan on 4 May 2021. Currently, FENC owns Everest Textile 26% of its outstanding common shares.



Land Holdings Owned by FENC

- Total land holdings: approximately 570k pings (1,887k sq meters)
- Investment properties as at Mar 31, 2021: approximately 200k pings (662k sq meters)





Investment Properties – Major Landholdings of Land

Taoyuan City

Size: 43,070 pings (142,562 sq meters) (Including part of the land area for a new land development plan)

A new land development plan

- ① Size: around 30k pings (99k sq meters)
- ② Status: applied for government's approval for land rezoning.(estimated 2-3 years)
- 3 Design concept: an integrated district tailored for residential zones, a commercial zone, a medical zone and green parks.
- Neighborhood: is adjacent to Yuan Ze University & the underground railway project for Neili station, part of the ongoing Taoyuan urban renewal plan.

Taishan & Wuqu

Size: 16,250 pings (53,788 sq meters)

Taichung City Waland (Rented to A. Mart hypermarket)

Size: 2,329 pings (7,709 sq meters)

Banqiao

Tpark Taipei Far Eastern Telecom Park

Size: 82,966 pings (274,617 sq meters) Book value: 60~65% of investment properties



Mega Tower

Size: 2,057 pings (6,809 sq meters)

Others

Size: 11,454 pings (37,913 sq meters)

Taipei Far Eastern Plaza (Note a)

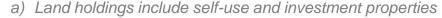
Size: 1,651 pings (5,465 sq meters)

Yilan (SPA resort)

Size: 30,694 pings (101,597 sq meters) Phase I plan: villa concept, around 200 rooms

Hualien

Size: 9,446 pings (31,266 sq meters)



1 ping = 3.31 sg meters = 35.58 sg feet





Tpark Taipei Far Eastern Telecom Park (Banqiao)

A **smart** green campus, with sole property ownership, integrated with residential zones (for sale), commercial offices (for lease), a medical center, a college, and a hypermarket in the neighborhood



(in terms of land size)

Land development plan:

Approximately 24 hectares (~73.7K pings/244K sq meters)

- R&D Office Building Zone (46%)
 - An anchor tenant confirmed to develop a new office complex in Tpark
 - Current tenants: Google, Amazon Web Service (AWS), Ericsson, Synology, etc
- Residential Zone (7%)
- Retail / Commercial Zone (4%)
- Regional Medical Center (11%)
 Far Eastern Memorial Hospital
- Public Facilities (32%)
 New Taipei City library, New Taipei City Fire Bureau, infrastructure & green parks, etc.

Green Building in Tpark: **②** TPK A (TW EEWH rating - Certified), **②** TPK C (TW EEWH rating - Diamond), **③** TPK D (U.S. LEED rating - Gold & TW EEWH - Diamond)



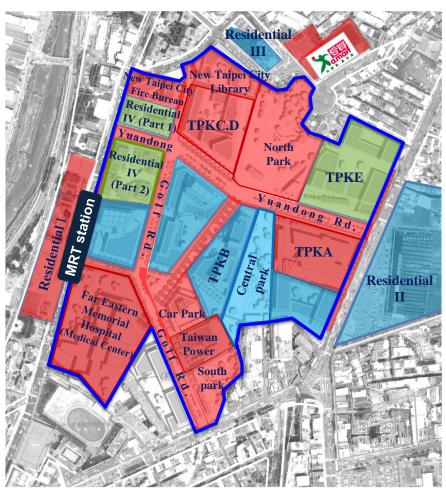


Tpark Properties Under Development



Developing area (2020-2023)

Developing area (after 2023)



No. 3 Commercial office building: TPK-E



- The entire building was rented out.
- 13-floor building; land area of 6.6k pings (21.8k sqm)

No. 2 residential product: Residential IV

Three 27-floor buildings



• Part 1:

- Land area:1.6k pings (5.3k sqm)
- GFA (for sale): 7k pings (23k sqm)
- Slated to complete construction in 4Q21

• Part 2:

- Land area: 3.2k pings (10.6k sqm)
- Construction will start soon.





Tpark Properties Completed

No. 1 residential product: California Dream



- 2 to 4 bedrooms designed for typical TW families
- Sales of phase I in 2009
- GFA: 19.3k pings (64k sqm), and around 396 units
- ASP at around NT\$ 420k/ping (US\$ 4k/sqm)
- Sales of phase II in 2016
- GFA: around 5.5k pings (18k sqm), or 154 units
- ASP at around NT\$ 553k/ping (US\$ 5k/sqm)

No. 1 commercial office building: TPK-A



- -11-floor building, with 2 floor underground parking lot
- -GFA: 18.7k pings (62k sqm)
- -Green building label: TW EEWH Certified rating

No.2 Commercial office building: TPK-C&D



TPK-C (FETone IDC center)

- 11-floor building; GFA of 10.2k pings (33.8k sqm)
- Green building label: TW EEWH Diamond rating

TPK-D (No.2 office building)

- The entire building was rented out.
- 16-floor building; GFA of 17.7k pings (58.5k sqm)
- Green building label: TW EEWH Diamond rating & U.S. LEED Gold rating.
- The combined land area of TPK-C&D: 4.7K pings (15k sqm)

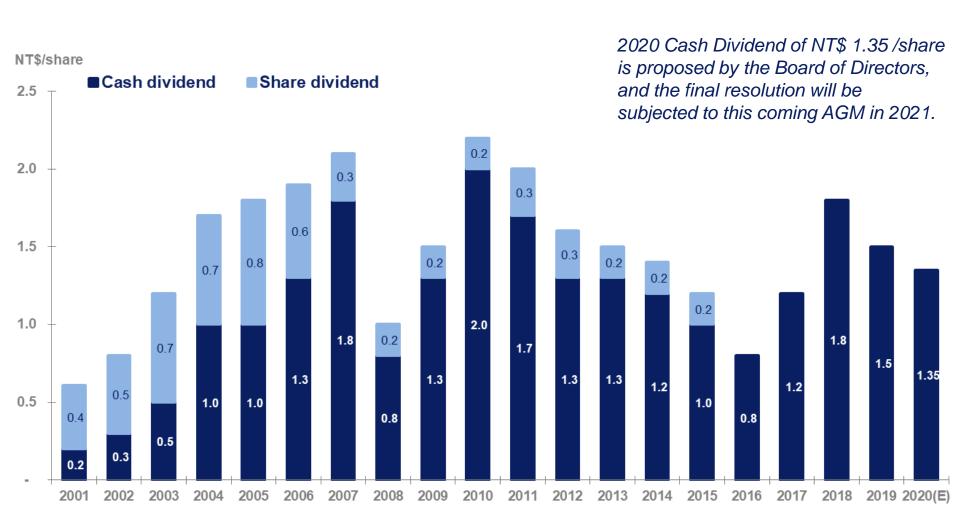


Neili (Taoyuan City) New Land Development Plan





Dividends Payout History





CAPEX – Excluding Telecom Business



· Major CAPEX items:

*Including the investment in joint operation of CCP JV project. (refer to page 29)

	2 /(1011101			
Business	Before 2009	2010 ~ 2015	2016 ~ 2020	2021~
Production	The maintenance CAPEX was covered by the depreciation expense.	 Taiwan: PTA expansion and energy cost saving projects, R-PET expansion & Nylon 6,6 filament Japan: R-PET new production site China: Nonwoven hygiene products & Nylon 6,6 filament 	 Vietnam: to build the 3rd production site targeting textile products and PET resins for food packaging U.S.(M&A): to acquire PTA & PET assets & a R-PET plant 	 Vietnam: new lines for R-PET, polyester staple fibers & filament Japan: R-PET new lines U.S: CCP JV project
Property (Taiwan)	-	Tpark: TPK-A and the entire infrastructure of the Tpark	Tpark: TPK-D & No.2 residential products (part 1)	Tpark: TPK-E & No.2 Residential products (part 2)

Key Financial Highlights (IFRS-consolidated Base)

(NT\$ million)	1Q21		1Q20	1Q20 Yo		7oY 2020		2019	
Revenues	56,248	100%	52,236	100%	8%	206,769	100%	250,147	100%
Profit from Operations	3,105	6%	1,732	3%	79%	10,002	5%	13,763	6%
Investment Income(Equity method)-Net	2,151	4%	(52)	0%	n.a.	5,525	3%	6,464	2%
Interest Expenses-Net	(600)	-1%	(688)	-1%	n.a.	(2,640)	-1%	(2,866)	-1%
Gain on revaluation of investment property	296	0%	2,893	5%	-90%	3,246	2%	1,883	1%
Others	(106)	0%	7	0%	n.a.	(9)	0%	(114)	0%
Consolidated Income before Tax	4,846	9%	3,891	7%	25%	16,123	8%	19,130	8%
Tax Expenses	927	2%	1,008	2%	-8%	3,143	2%	2,695	1%
Consolidated Net Income	3,919	7%	2,883	5%	36%	12,981	6%	16,435	7%
Attributable to:									
Shareholders of the Company	2,714	5%	1,503	3%	81%	8,063	4%	10,733	5%
Non-Controlling Interests	1,205	2%	1,380	2%	-13%	4,918	2%	5,702	2%
EPS (NT\$)(1)	0.54		0.30			1.62		2.15	
Depreciation & Amortization	6,752	12%	6,277	12%	8%	25,753	12%	26,062	10%
Excluding FETone:									
Revenues	35,412	100%	32,847	100%	8%	127,268	100%	166,281	100%
Depreciation & Amortization	2,339	7%	2,242	7%	4%	9,191	7%	8,836	5%
EBITDA ⁽²⁾	3,058	9%	1,006	3%	204%	8,156	6%	10,673	6%
Total Assets	628,635	100%				616,955	100%	576,080	100%
Total Debt	355,638	57%				347,531	56%	304,759	53%
Net Interest-bearing Debt	235,386	37%				232,482	38%	189,390	33%
Total Equity	272,997	43%				269,425	44%	271,321	47%
Total Shareholders' Equity of									
Parent Company	206,507	33%				204,029	33%	204,522	35%
Non-Controlling Interests	66,490	10%				65,395	11%	66,799	12%
Book Value Per Share	38.6					38.1		38.2	
Return on Equity 清東新世紀	5.3%					3.9%		5.3%	

Performance by Business Segments

(NT\$ million)	1Q21	1Q20	YoY	2020	2019
Reclassified for Presentation Purposes					
Gross Revenue					
Petrochemical Production	<u></u>	<u></u>	15%	33,387 72,388	58,226 184,145 86,889
Polyester Business	39,907 ≺ 19,932	36,983 { 10,309	3%		
Textile	8,082	7,390	9%	29,137	39,030
Telecom	20,836	19,389	7%	79,501	83,866
Property	1,920	1,395	38%	9,542	9,123
Investment & Others (1)	3,519	1,176	199%	10,719	12,362
Subtotal	66,182	58,943	12%	234,673	289,496
Inter-company Sales	7,776	6,751	15%	22,232	32,815
Revenue-net	58,406	52,191	12%	212,441	256,681
Profit from Operations					
Petrochemical Production	(98)	(1,445)	n.a.	(3,351)	(444)
Polyester Production Business	1,530 ≺ 1,390	(956) ≺ 572	143%	253 4,072	3,216 { (444) 2,753 907
Textile	238	(956) $ \begin{cases} (1,445) \\ 572 \\ (83) \end{cases} $	n.a.	(468)	907
Telecom	2,386	2,968	-20%	11,038	11,925
Property	308	243	27%	1,032	806
Investment & Others (1)	1,130	(580)	n.a.	3,695	4,470
Subtotal	5,353	1,675	220%	16,017	20,418
Other Adjustments	(90)	12	n.a.	(343)	(120)
Reclassified Profit from Operations	5,263	1,687	212%	15,674	20,298
For Reconciliation Purposes	-	·			
- Investment Income(Equity method)-Net	2,151	(52)	n.a.	5,525	6,464
- Dividend Income	7	7	-6%	146	70
Profit from Operations	3,105	1,732	79%	10,002	13,763



Navigating A Green Future

FENC responds to UN SDGs (United Nations' Sustainable Development Goals)

- Responds 16 out of the 17 SDGs: FENC is committed and has aligned its sustainability objectives with the UN SDGs.
- Recycled PET (R-PET) meets 5 SDGs: #12~15, #17.








































Recent Achievements & CSR



- Sustainability
 Committee:
 established in 2020.
- TW (S&P) long-term credit rating: TW A
- Green financing:
 - 2018: NT\$ 3 billion green bond issued
 - ② 2020: NT\$ 3 billion sustainability-linked facilities supported by Crédit Agricole CIB (awarded " Taiwan Best sustainability financing" by "The Asset (財資雜誌)Triple A Country Awards 2020")
 - 3 2020: NT\$ 3.8 billion sustainability bond issued
 - ② 2021: NT\$ 1.2 billion social bond issued

Q&A

For further information, please contact

IR Team, Finance Department

IR email box: IR@fenc.com

Company website: www.fenc.com

Can also be reached as follows,

Carol Wang (886) 2 2733-8000 ext.8537; <u>wang2002 @fenc.com</u>
Chialing Chao (886) 2 2733-8000 ext.8470; <u>chialing @fenc.com</u>
Jarvis Liu (886) 2 2733-8000 ext.8492; <u>jarvisliu @fenc.com</u>



Appendix









About FENC

Far Eastern New Century ("FENC") is a leading polyester recycling company publicly traded in Taiwan since 1967 with a market capitalization of approximately US\$6 billion. It's a constituent of the MSCI ESG Leaders Indexes and FTSE4Good Emerging Index. FENC is also the flagship company of Far Eastern Group and has diversified businesses ranging from production, to property development and investments.

On the production side, FENC aims to expand its green material business by increasing the scale of its recycled products. After expanding capacities in Taiwan, Japan and the United States, FENC has become one of the world's largest post-consumer recycled polyester producers. With their high quality and speed to market, FENC's products have been adopted by well-known global brands including Coca-Cola, Nike and Adidas.

FENC is a world top-three PET producer in terms of capacity and the leading PET producer in Asia. With its production sites in Taiwan, the United States, Vietnam, China, Japan and Southeast Asia, FENC is the only global polyester supplier providing integrated production and total solution services ranging from upstream feedstock to downstream daily necessities. FENC's strategy is to strengthen its position as a leading polyester producer by maintaining long-term client partnerships, upgrading its product mix and enhancing research and development capabilities.

Currently FENC has total investment properties of 200,000 pings (662,000 square meters) in Taiwan, the majority of which are located in prime areas of northern Taiwan. The Taipei Far Eastern Telecom Park (Tpark) project in Banqiao, New Taipei City is one of FENC's development priorities.

The majority of the Company's investment portfolio is listed companies on the Taiwan Stock Exchange with proven track records, including Asia Cement Co., Far EasTone Telecommunications Co., Far Eastern International Bank, Oriental Union Chemical Co., Far Eastern Department Stores Limited, and Everest Textile Co. Limited, thus providing the Company consistent dividend and investment income each year.





Provide Local to Local Services

Regionalization with various & diversified production sites and flexible sales & distribution to mitigate the effects of trade barriers.



FENC's production sites: Taiwan, China, Vietnam, United States, Japan and Malaysia.











(Note) CCP JV project:

partnered with Alpek & Indorama,

annual planned capacity of PET 1.1 MM & PTA 1.3 MM tons, @ each party has the right to off-take one-third of the capacity and to source its feedstock independently.





Disclaimer

This presentation is prepared by Far Eastern New Century Corporation (the "Company") and is solely for the purpose of corporate communication and general reference only. The presentation is not intended as an offer to sell, or to solicit an offer to buy or form any basis of investment decision for any class of securities of the Company in any jurisdiction. All such information should not be used or relied on without professional advice. The presentation is a brief summary in nature and does not purport to be a complete description of the Company, its business, its current or historical operating results or its future prospects.

This presentation is provided without any warranty or representation of any kind, either expressed or implied. The Company specifically disclaims all responsibilities in respect of any use or reliance of any information, whether financial or otherwise, contained in this presentation. Neither this presentation nor any of its contents may be reproduced to a third party without the prior written consent of the Company.

Empowering Possibilities

